Data Sheet 10/14-4.51-EN

Balancing vessels for liquid level measurement

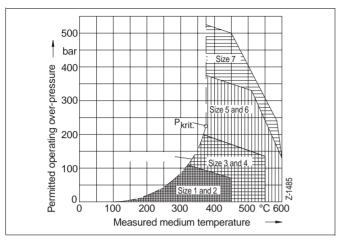
For the measurement of liquid levels on boilers by means of a differential pressure gauge, a fitting is required, in which the condensate reference column required for the measurement is formed. The fitting consists of a single balancing vessel with a welded T-fitting for the upper sampling and a separate, loosely packed, T-fitting for the lower sampling.

The connecting tube between the upper and lower T-fittings has to be supplied by the customer. It is not part of the ABB installation material, but has to be supplied and welded on by the respective boiler manufacturer.

Installation and welding work are not included in the scope of delivery.

Technical data

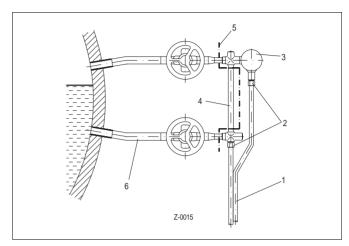
The operating range of the fitting has to be determined from the following graph according to the operating data of the measuring point.



Application for balancing vessels as per DIN 19211

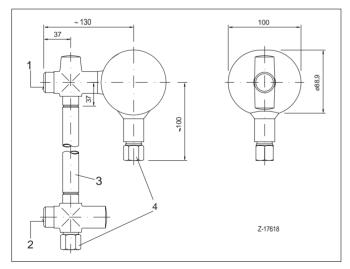
Example of a measuring arrangement

for water level measurement on a boiler



- 1 Differential pressure line
- 2 Non-soldered pipe fitting or welded conncection
- 3 Single balancing vessel with T-fitting
- 4 Connecting pipe
- 5 Limit of delivery
- 6 Sampling connections

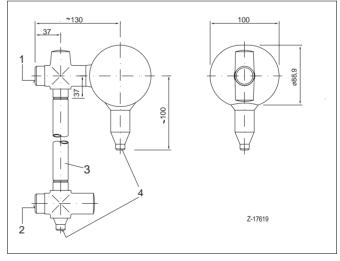
Dimensional drawings (dimensions in mm)



Size 2, Form B:

- 1 Upper sampling: Welded connection for pipe 31.8 $\times\,3.6$
- 2 Lower sampling: Welded connection for pipe 31.8 $\times\,3.6$
- 3 Cross connection: Tube 21.3 × 2 (supplied by customer)
- 4 Outlet: Non-soldered pipe fitting with ferrule DS 12 to DIN 2353 for pipe \varnothing 12 mm

Size	Form	Housing	Connection	T-fitting
2	В	St 45.8 MatNo. 1.0405		C 22.3 MatNo 1.0427
4	С	13CrMo44 MatNo. 1.7335		13CrMo44 MatNo. 1.7335



Size 4, Form C:

- 1 Upper sampling: Welded connection for pipe 33.7 × 5
- 2 Lower sampling: Welded connection for pipe 33.7 × 5
- 3 Cross connection: Tube 30×5 (supplied by customer)
- 4 Outlet: Welded connection for tube 14×2.5

Materials

If required, the vessel (Code No. 301) can be certified with manufacturer's certificate acc. to Section 9 (2) 1. of the Pressurized Containers Ordinance as well as with material certificates acc. to DIN 50049 3.1 A (3.1 B only for T-pieces of C22.3) for the materials used and is thus prepared for a subsequent overall acceptance test by the TÜV (Technical Inspectorate) at the operator's premises.

Ordering information										
Balancing vessel	with T-fittings									
	kg approx.	Volume approx.	Catalo	og No						
Size 2 Form B	3.4	300 cm ³	14940)-0859964						
Size 4 Form C	4.5	250 cm ³	14940	0-0859965						
Additional ordering information										
Manufacturer's certificate and material certificate				9-07957512						

Contact us

ABB Ltd.

Process Automation

Oldends Lane, Stonehouse Gloucestershire, GL10 3TA UK

Phone: +44 (0)1453 826661 Fax: +44 (0)1453 829671

ABB Inc.

Process Automation

125 E. County Line Road Warminster PA 18974 USA

Phone: +1 215 674 6000 Fax: +1 215 674 7183

ABB Automation Products GmbH Process Automation

Dransfelder Str. 2 37079 Goettingen

Germany

Phone: +49 551 905-534 Fax: +49 551 905-555

www.abb.com

Note

We reserve the right to make technical changes or modify the contents of this document without prior notice. With regard to purchase orders, the agreed particulars shall prevail. ABB does not accept any responsibility whatsoever for potential errors or possible lack of information in this document.

We reserve all rights in this document and in the subject matter and illustrations contained therein. Any reproduction, disclosure to third parties or utilization of its contents – in whole or in parts – is forbidden without prior written consent of ABB.

Copyright© 2011 ABB All rights reserved

3KXF511000R1001

