# Type SCE Indoor current transformer

## **Product features**

- 600 volt indoor, 10 kV BIL
- 25 through 400 Hertz
- Primary amperes: 200-4000
- 4.25" window

## Application

The SCE current transformer is used as the source of current for relaying and metering.

### **Construction features**

The ring-type core is insulated and toroidally wound with a fully distributed secondary winding. The protective case, made of an impact-resistant polycarbonate, is ultrasonically sealed.

### Secondary terminals

Secondary terminals are 10-32 brass terminal studs with hardware.

## Curves

Saturation, overcurrent, ratio correction factor, and phase-angle curves are available upon request.

## **Test reports**

IEEE test reports are stored electronically and can be e-mailed in various formats at the time of shipment.

## Standards

This unit meets all applicable IEEE and NEMA standards and is a UL Recognized Component.





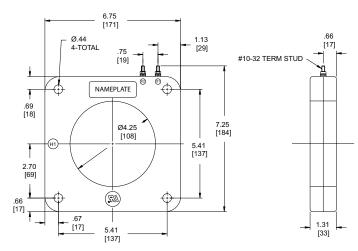
#### Selection guide

| Primary<br>amps | Continuous<br>current rating |       | IEEE metering accuracy |       |       |       |       | Thermal | Mechanical | Style      |
|-----------------|------------------------------|-------|------------------------|-------|-------|-------|-------|---------|------------|------------|
|                 | 30° C                        | 55° C | B-0.1                  | B-0.2 | B-0.5 | B-0.9 | B-1.8 | rating* | rating     | number     |
| 200             | 2.0                          | 1.5   | 1.2                    | 1.2   | -     | -     | -     | 100     | 180        | 7525A44G01 |
| 300             | 2.0                          | 1.5   | 0.6                    | 0.6   | 1.2   | 2.4   | -     | 100     | 180        | 7525A44G03 |
| 400             | 2.0                          | 1.5   | 0.3                    | 0.6   | 1.2   | 1.2   | 2.4   | 100     | 180        | 7525A44G04 |
| 500             | 2.0                          | 1.5   | 0.3                    | 0.3   | 0.6   | 1.2   | 2.4   | 100     | 180        | 7525A44G05 |
| 600             | 2.0                          | 1.5   | 0.3                    | 0.3   | 0.6   | 0.6   | 1.2   | 80      | 180        | 7525A44G06 |
| 800             | 1.5                          | 1.0   | 0.3                    | 0.3   | 0.3   | 0.6   | 0.6   | 60      | 180        | 7525A44G08 |
| 1000            | 1.5                          | 1.0   | 0.3                    | 0.3   | 0.3   | 0.3   | 0.6   | 60      | 180        | 7525A44G09 |
| 1200            | 1.33                         | 1.0   | 0.3                    | 0.3   | 0.3   | 0.3   | 0.6   | 60      | 180        | 7525A44G10 |
| 1500            | 1.33                         | 1.0   | 0.3                    | 0.3   | 0.3   | 0.3   | 0.6   | 60      | 180        | 7525A44G11 |
| 1600            | 1.33                         | 1.0   | 0.3                    | 0.3   | 0.3   | 0.3   | 0.6   | 60      | 180        | 7525A44G12 |
| 2000            | 1.33                         | 1.0   | 0.3                    | 0.3   | 0.3   | 0.3   | 0.3   | 60      | 180        | 7525A44G13 |
| 2500            | 1.33                         | 1.0   | 0.3                    | 0.3   | 0.3   | 0.3   | 0.3   | 60      | 180        | 7525A44G14 |
| 3000            | 1.33                         | 1.0   | 0.3                    | 0.3   | 0.3   | 0.3   | 0.3   | 60      | 180        | 7525A44G15 |
| 4000            | 1.0                          | 0.5   | 0.3                    | 0.3   | 0.3   | 0.3   | 0.3   | 50      | 180        | 7525A44G17 |

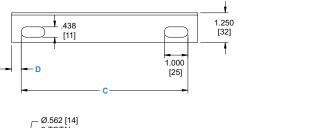
- Optional mounting feet: 9625A62G01

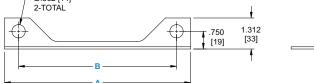
\* times normal, 1 second

#### **Unit dimensions**



Type SCE (approximate weight 3.5 lbs)





Optional two-piece mounting feet

| Mounting feet dimensions |     |      |     |      |     |      |    |  |  |  |
|--------------------------|-----|------|-----|------|-----|------|----|--|--|--|
| А                        |     | E    | 3   | (    | 2   | D    |    |  |  |  |
| in                       | mm  | in   | mm  | in   | mm  | in   | mm |  |  |  |
| 6.75                     | 172 | 5.50 | 140 | 5.75 | 146 | 0.50 | 13 |  |  |  |

For more information please contact:

### ABB Inc.

## Medium Voltage Distribution Components

3022 NC 43 North Pinetops, NC 27864 USA Phone: +1 252 827 3212 Fax: +1 252 827 4286

www.abb.com/mediumvoltage

#### Note:

We reserve the right to make technical changes or modify the contents of this document without prior notice. With regard to purchase orders, the agreed particulars shall prevail. ABB does not accept any responsibility whatsoever for potential errors or possible lack of information in this document. We reserve all rights in this document and in the subject matter and illustrations contained therein. Any reproduction-in whole or in parts-is forbidden without ABB's prior written consent.

Copyright 2004 ABB. All rights reserved.



UL Recognized Component, File No. E96461

Power and productivity for a better world™

