

WinCCU System software products

ABB MEASUREMENT & ANALYTICS | DATA SHEET

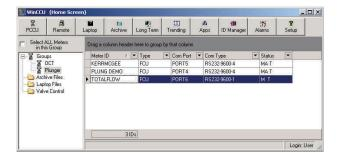


Description

The WinCCU software provides remote communication, remote configuration and data management including an audit trail for Totalflow systems. Collected data is stored in binary form in the Archive File. Archive data is converted to a long-term database for editing. All I/O is through the WinCPC Port Manager. WinCCU supports Access and Microsoft SQL Server 2000.

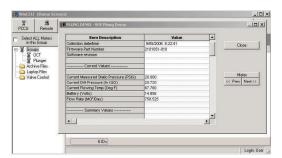
Features

WinCCU is very versatile interface to Totalflow devices. WinCCU provides a full range of functions:



Read and Write Totalflow Data

Poll for Current Information Collect Historical Audit Trail Data Setup Trends Read Trend Data



Configuration Setup Data

Register Arrays

BTU Analyzer Analysis Data

Bulk read and write Analysis Data

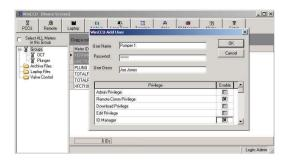
Valve Control

Setup and Monitor Change Set Points Bulk Read and Write Nomination Data Deliverability Test Setup and Monitor

Host Console – Configurable User Interface for Non-standard Applications

Handheld and Laptop Collection Files

Define Device Templates



Network

Designed for Network Environment Modular Organization Allows Moving from a Stand-Alone PC to Corporate-Wide Networks and Over the Internet

Security

Setup User Login Name and Password Grant Access Rights

Archive and Long Term Database Utilities

View Data Import and Export Data Copy, Extract, Verify Merge Reports - Daily, Hourly / Log Period

- Characteristic
- Events
- Summary
- Total Volume Group of Devices

WorkCUC (Hounds Screen)
Under Schern
Under Scher
Under Schern
Und

Field Balance – Inputs and Outputs C Alarms Calibration Missing Data Report Outputs Printer File E-mail Specify Date Range Preview Graph Hourly and Daily Data



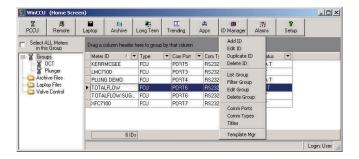
Scheduler – Periodic Sequential Execution of Totalflow and other Tasks

- Remote Communications
- Archive and Long Term Utilities
- Valve Control
- Trend and BTU Collection
- Executables, OLE Automation
- Programmed Delays Triggers, DDE Events Set Start Time, Frequency, Interval

Meter ID Manager

Define Devices for Read / Write Grouping

- Collection, Polling, Reports, or Scheduling
- User Defined Grouping Criteria

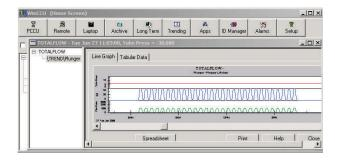


Setup Communication Ports

Define Communication Types

Device Type Baud Rate, Link Establishment Time Delays and Protocol Parameters

Trending



Benefits

- WinCCU Provides for Efficient and Effective management of Totalflow devices and Data. This package has extensive (decades) field-testing and has been enhanced to meet user needs and to support new Totalflow devices and features.
- The WinCCU audit trail insures data integrity for users and their clients. This increases confidence in billing accuracy.
- Device monitoring means that the Production Technicians can focus on immediate problems and not waste time visiting sites that do not need attention.
- Placing historical Data into a standard database means that it can be available to any authorized user in the company – Marketing, Engineering, Accounting, etc.
- Can be combined with other Totalflow Software for additional functionality
- PCCU Low level device setup
- TDS32 OPC / DDE / Wonderware Suite Link driver for SCADA Systems and other packages such as Excel or Visual Basic
- VAS Voice call-out and call-in for alarms and current device information
- SCADA Vantage Systems
- TF.NET Web Browser Interface to WinCCU, SCADA, and data stored in any standard Database
- All on one PC, or distributed across a network as desired.

Comparison of WinCCU versions

	WinCCU Basic	WinCCU Basic with Trend	WinCCU Enterprise
Remote data collection and device configuration	\checkmark	✓	\checkmark
Scheduled data retrieval	\checkmark	✓	\checkmark
Audit trail & reporting	\checkmark	✓	√
Flow data editor	\checkmark	~	√
Export data for 3rd party systems	\checkmark	\checkmark	\checkmark
Trend data groups management and viewing		✓	√
Import 3rd party EFM data			√

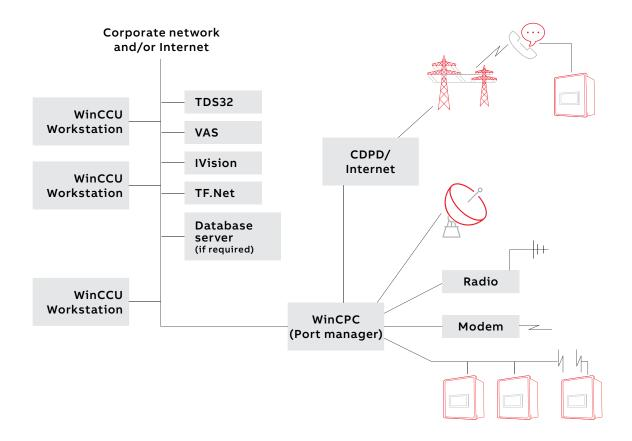








ABB Inc.

Measurement & Analytics

Quotes: totalflow.inquiry@us.abb.com Orders: totalflow.order@us.abb.com Training: totalflow.training@us.abb.com Support: totalflowsupport@us.abb.com +1 800 442 3097 (opt. 2)

Main Office

7051 Industrial Boulevard Bartlesville, OK 74006 Ph: +1 918 338 4888

www.abb.com/upstream

Kansas Office

2705 Centennial Boulevard Liberal, KS 67901 Ph: +1 620 626 4350

Texas Office – Odessa

8007 East Business 20 Odessa, TX 79765 Ph: +1 432 272 1173

Texas Office – Houston

3700 West Sam Houston Parkway South, Suite 600 Houston, TX 77042 Ph: +1 713 587 8000

Texas Office - Pleasanton

150 Eagle Ford Road Pleasanton, TX 78064 Ph: +1 830 569 8062

We reserve all rights in this document and in the subject matter and illustrations contained therein. Any reproduction, disclosure to third parties or utilization of its contents – in whole or in parts – is forbidden without prior written consent of ABB.

© Copyright 2019 ABB. All rights reserved.



DS/2101184-EN Rev. AG 03.2019

We reserve the right to make technical changes or modify the contents of this document without prior notice. With regard to purchase orders, the agreed particulars shall prevail. ABB does not accept any responsibility whatsoever for potential errors or possible lack of information in this document.