

PRODUCT BROCHURE

# eFab<sup>™</sup> by ABB

Now there's something better than prefab.



# Introducing eFab<sup>™</sup>

# From online to on-site, eFab by ABB reduces labor, inventory and shipping costs.

eFab is the powerful, comprehensive rough-in solution that allows you to design and order Steel City® prefab assemblies online and have them delivered directly to the job site for fast installation.

Choose from popular preconfigured combinations, or use our exclusive 3D eFab configurator to design your assembly just the way you want it. Either way, eFab can help ensure a quality installation every time while greatly improving your cash flow.

Steel City is the industry-leading product line of metallic switch and outlet boxes used in electrical construction. Since 1904, Steel City products have symbolized the highest quality standards in manufacturing and innovative design, with one of the most complete offerings available. Always paying attention to the details, Steel City is known for introducing small improvements that make a big difference, such as the first box offering to standardize slotted/Phillips screws on all boxes.

#### Online.

Easily configure the assembly in 3D or choose from our popular preassemblies.

#### On-site.

The order is delivered directly from the factory to the job site, fully assembled and labeled as requested.

#### On time.

Delivery is made when requested, so planning can be more effective.

#### On the money.

Installers have the finished assemblies they need, built to the same high, consistent standard and labeled for every installation point. The result? Big savings on labor, inventory, and shipping.

### Save steps. Save money.

In commercial construction, labor cost is the single largest expense for an electrical contractor. It can be particularly costly to have experienced electricians assembling the thousands of components needed to route, terminate, support and protect a complicated commercial or institutional electrical system.

eFab takes care of the rough-in labor. You will save on inventory and shipping. And because your components come preassembled in the exact number you require, there is no worry about minimum order requirements on the individual parts, which often lead to leftovers.

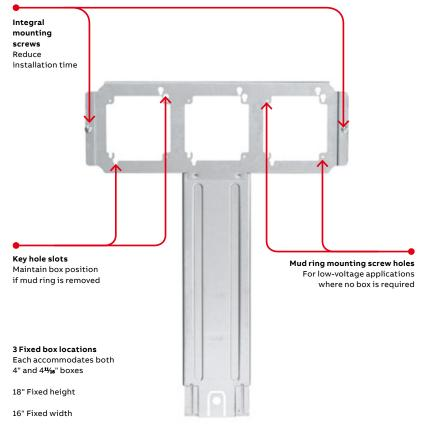
#### It is all about total cost reduction.

Tap into the efficiencies of eFab and you will see significant savings in all these areas:

- Labor savings Custom-designed assemblies of components can save you more than 50% on in-wall rough-in installation costs.
- Material savings Special eFab ARRA and Buy-America assemblies can reduce overall material costs by up to 40%.
- Logistics savings Deliveries of project-specific packaging and labeling direct to the job site reduce material handling and inventory costs.
- Reduced waste Palletized eFab assemblies reduce on-site packaging and waste.
- Process improvements eFab lets you design, quote and order your in-wall rough-in electrical systems and manage it all online.
- Extensive project support

# Quality you can count on.

ABB eFab assemblies are made from high-quality Steel City components. They are designed to work together in perfect harmony, whether you choose to customize your own assembly or order one of our popular standard combinations.

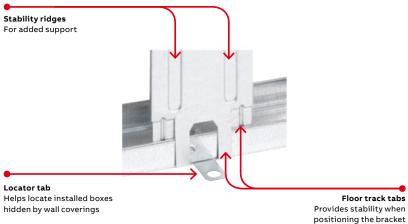


# Floor-mount T bracket Consistent box locations and box height... every time

Consistency results in efficiency and labor savings on the job. With three fixed box locations and a fixed height of 18", the Steel City pre-fab T bracket provides a consistent installation every time. For added efficiency, the bracket includes integral mounting screws that help reduce installation time. A handy locator tab at the base of the bracket saves you the time of looking for installed boxes that have been hidden by wall coverings. The base also features unique floor track tabs. The inner tab slides in front of the floor track, and the two outer tabs slide behind the floor track to provide stability when positioning the bracket.

#### Floor-mount T bracket

Cat. no.	Description	Std. pkg. qty.	UPC no.
H16V18S	Pre-fab T bracket	10	785991-04801



# eFab components

## **Brackets**



SSF-SV18

# Extension plate bracket

# Extension plate bracket

- Improved bracket with bendable stabilizer leg for use on 2½" and 3½" metal studs
- Mounts outlet boxes 12" or 18" offset from either a metal stud track or a stud
- When mounted, drywall ring is brought to within 1/8" of drywall every time and will not budge or break out drywall
- Mounts 4" or 411/16" outlet boxes, 11/2" or 21/8" deep
- SV18 provides compliance with Americans with Disabilities Act (ADA) requirements

Cat. no.	Description	Std. pkg. qty.
SSF-SV12	Extension plate bracket, 12" height	50
SSF-SV18	Extension plate bracket, 18" height	50





SBO24 mounted to 24" studs with one 4" square box installed



SBO24 mounted to 24" studs with five 4" square boxes (full capacity) installed


## Stud-to-stud mounting brackets

- Constructed of 24-gauge steel
- Pre-measured on center for 16" (SBO16) or 24" (SBO24) stud spacing
- SBO16 accepts three 4" square or two 411/16" boxes (deep or shallow)
- SBO24 accepts five 4" square or four 411/16" boxes (deep or shallow)
- Can be mounted at any height to meet individual project requirements
- Versatile, open design enables mounting of box in any location across horizontal plane between studs
- Device cover (mud ring) mounts to front of bracket to set box in desired location
- Stamped rule on bracket with ¼", ½", and 1" markings

## Stud-to-stud mounting brackets

Cat. no.	Description	Std. pkg. qty.	UPC no.
SBO16	16" Stud-to-stud horizontal mounting bracket	25	785991-03893
SBO24	24" Stud-to-stud horizontal mounting bracket	25	785991-03895

# Mounting brackets



# Stud-to-stud mounting brackets — Fixed box position

- Supports electrical boxes, plaster rings or low-voltage devices from one bracket
- Accommodates 4" or 411/16" boxes
- · Bendable leg serves as a bracket stabilizer
- SB brackets allow box mounting in all four 90° orientations

Stud-to-stud mounting brackets — Fixed box position

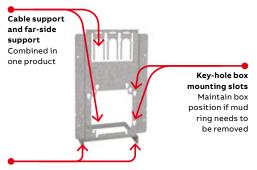
Cat. no.	Description	Std. pkg qty.
H16S	Box mounting bracket for between studs, 16" stud spacing	25
H24S	Box mounting bracket for between studs, 24" stud spacing	25




Can be mounted either left or right of the stud



Bottom view of bracket with box installed



**Side supports**For added security



Back view of bracket with box,

# Box-to-stud mounting bracket with far-side and cable support

#### Three products in one.

The savings can add up, particularly on a large job, when a box bracket, far-side support and cable support are combined in one product to reduce your labor and inventory costs. It is designed for maximum flexibility with flanges for either left or right stud mount, and compatibility with both 4" and 411/16" boxes.

- Built-in cable support secures cable 6" above the box, satisfying NEC code requirements
- Flexible design accommodates both 4" and 411/16" boxes
- Key-hole box mounting slots maintain box position if mud ring needs to be removed
- Provides clear access to knockouts once the box is installed for installation of fittings
- · Mounts to either side of the stud

Box-to-stud mounting bracket with far-side and cable support

Cat. no.	Description	Std. pkg. qty.
SSF-SH2346-CS	Pre-fab box bracket with far-side and cable support	50

# eFab components

# Box-to-stud mounting bracket



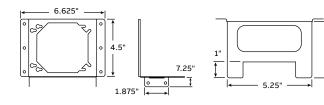
## Box-to-stud mounting bracket

- Attaches 4" and  $4^{11}/_{16}$ " electrical boxes to metal stud
- Support leg can be attached to stud to eliminate movement of box in wall
- · Attaches to metal or wood stud using selftapping screws and screw gun or nails
- One part mounts boxes for  $1\frac{1}{2}$  ",  $2\frac{1}{2}$  ",  $3\frac{1}{2}$  ", 4 " and 6" studs, reducing inventory

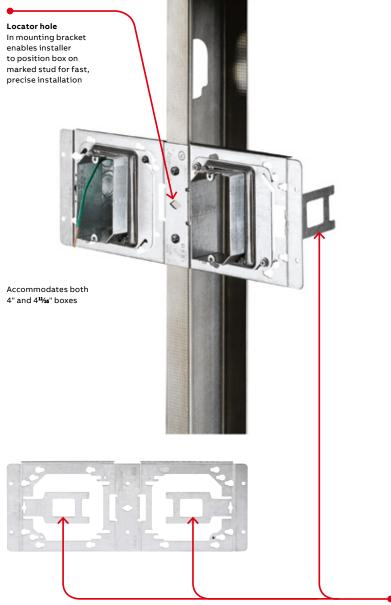
## Box-to-stud mounting bracket

Cat. no.	Description	Std. pkg. qty.	UPC no.
SSF-SH2346	Bracket for mounting 4" or 411/16" box to 11/2", 21/2", 31/2", 4" or 6" stud	100	785991-20731

### Diagrams



# Mounting brackets



#### Built-in far side support Stabilizes box and bracket assembly to ease installation and eliminate the need to purchase and install extra components

# Dual box-to-stud mounting bracket

One component replaces two, reducing both material and labor costs.



Power on both sides of the stud



Low voltage on both sides of the stud



Power and low voltage on the same side of the stud



Power left of the stud

Low voltage right of the stud




## Dual box-to-stud mounting bracket

Cat. no.	Description	Std. pkg. qty.	UPC no.
DBB1	Pre-fab dual box bracket	50	785991-04625

# eFab components

# Covers and brackets



52CM14-5/8

### **Box support covers**

- Combines a box-to-stud mounting bracket with a device cover in one easy-to-use product
- Designed for use with 4" square boxes
- Used with both steel and wood studs
- Cover raised ½", 5%" or 3/4"
- Designed for one or two devices

### Box support covers



Cat. no.	Raised (in.)	No. of devices	Cu. in. cap.	Std. pkg. qty.	UPC no.
52CM13	1/2	1	3.0	25	785991-02634
52CM14-5/8	5/8	1	4.0	25	785991-02635
52CM14	3/4	1	5.0	25	785991-02636
52CMD17	1/2	2	6.3	25	785991-02637
52CMD18-5/8	5/8	2	7.3	25	785991-02638
52CMD18	3/4	2	9.0	25	785991-02639



SSF-SG16A

### Adjustable box brackets

- Designed for metal studs 16" or 24" on center
- Can also be adjusted for non-standard stud spacing
- Adjustable tabs accommodate 1½" or 2½" box depths
- Enables mounting of multiple boxes
- Installs easily dimples provide a starting point for screws

## Adjustable box brackets



Cat. no.	Description	Studs pacing (in.)	Box depth (in.)	Std. pkg. qty.	UPC no.
SSF-SG16A	16" Adjustable box bracket	11–18	1½ or 21/8	50	785991-01489
SSF-SG24A	24" Adjustable box bracket	17–26	1½ or 21/8	50	785991-01490

# Adjustable mud rings







# Adjustable mud rings Available in both single- and two-gang.

UL-listed mud rings feature an inner ring that adjusts from ½" to 1½" in depth to accommodate various drywall thicknesses. Marked with a measured rule and equipped with two adjustment screws, the inner ring can be set to the anticipated depth prior to installation and then easily adjusted after drywall installation to accommodate any variation in depth (½" to 1½").







Wedge locking blocks
Designed to ensure grounding continuity

#### Adjustable mud ring installation/ adjustment steps:

O1 Loosen...
The two adjustment screws located on opposing corners of the mud ring.

02 Adjust... Inner ring to be flush with wall surface.

03 Re-tighten... Adjustment screws.







# Adjustable mud rings

Cat. no.	Description	Std. pkg. qty.
52-C-ADJ	Single-gang adjustable mud ring, ½" to 1½"	25
52-C-ADJ2	Two-gang adjustable mud ring, $\frac{1}{2}$ " to $\frac{1}{2}$ "	20

# eFab components

# Brackets and conduit support



CSB1



#### — Cable support bracket

### Cable support bracket

Meets code requirements for supporting and securing installed MC cable.

- Provides a simple means of complying with NEC 330.30 requirements for securing and supporting
   MC cable
- Quick and easy locking tab snaps through slot to secure cable
- Ribs maintain separation of cables

Screwed-on conduit support
• Supports ½" and ¾" EMT conduit

· Works with wood or metal stud

and MC/AC cable

- Durable steel construction retains integrity
- Versatile design—use with Romex or MC cable
- UL listed



Cat. no.	Description	Std. pkg. qty.
CSB1	Cable support bracket	100



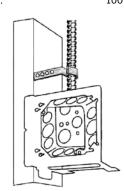
### Screwed-on conduit support

Fig. 1		
_		

Cat. no.	Fig. no.	Description	Std. pkg. qty.
SSF-SS1/2 3/4	1	$^{1}\!\!/_{2}$ " and $^{3}\!\!/_{4}$ " EMT conduit and MC/AC to metal or wood stud. For $11\!\!/_{2}$ " deep box.	100
SSF-SS1/2 3/4D	_	$\frac{1}{2}$ " and $\frac{3}{4}$ " EMT conduit and MC/AC to metal or wood stud. For $\frac{2}{6}$ " deep box.	100

### Diagram

• Preset bend provides alignment with knockouts for 1½"-deep boxes or 2½"-deep boxes



Steel City super deep 4" square wall boxes



521911234

521911234CV





521911234RD



Steel City super deep 4" square wall boxes

- Increased capacity accommodates large devices in commercial and industrial applications, such as fire alarm systems
- Red-painted version available for quick and easy identification of life-safety electrical systems
- Available with or without integrally mounted support bracket

Super deep 4" square wall boxes

Cat. no.	Description	Brkts.	Each side KO	Each end KO	Bottom KO	Cu. inch capacity	Std. pkg. qty.
521911234RD	3½"-Deep, 4"-square red box	-	(4) ½" & ¾" combo	(2) ½" & ¾" combo	(4) ½" & ¾" combo	46	24
521911234CVRD	3½"-Deep, 4"-square red box with side mounting bracket	CV	(4) ½" & ¾" combo	(2) ½" & ¾" combo	(4) ½" & ¾" combo	46	10
521911234	3½"-Deep, 4"-square box	-	(4) ½" & ¾" combo	(2) ½" & ¾" combo	(4) ½" & ¾" combo	46	24
521911234CV	3½"-Deep, 4"-square box with side mounting bracket	CV	(4) ½" & ¾" combo	(2) ½" & ¾" combo	(4) ½" & ¾" combo	46	10

# eFab components

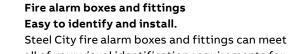
# Fire alarm boxes and fittings















all of your visual identification requirements for fire alarm systems — and make installation and upgrades faster and easier than ever before. Available in a variety of sizes to accommodate new or old work configurations, these boxes are simple to install with high-quality ABB fittings. Plus the bright red finish eliminates time-consuming painting of existing fixtures and provides longlasting identification in even the harshest environments.

52151-1234RD

52171-CV-1234RD

52171-EXTOWRD

53171-1234RD

Fire alarm boxes



25

Cat. no.	Description	Ears	Brkts.	Each side KO	Each end KO	Bottom KO	Cu. inch capacity	Std. pkg. qty.
52171-1234RD	21/8"-deep 4-square red box	-	-	2½", 1½" & ¾"E	2½", 1½" & ¾"E	3½", 2½" & ¾"E	30.3	50
52151-1234RD	1½"-deep drawn red box	-	-	2½", 1¾"	21/2", 13/4"	3½", 2¾"	21.0	50
72171-1234RD	21/8"-deep 411/16" red box	_	_	3½" & ¾"E	3½" & ¾"E	3½", 2½" & ¾"E	42.0	20
52171-CV-1234RD	21/8"-deep 4-square red box with CV bracket	-	CV	2½", 1½" & ¾"E	2½", 1½" & ¾"E	3½", 2½" & ¾"E	30.3	50
52171-EXTRD	21/8"-deep 4-square red box with ext. ring	-	_	4½", 2½" & ¾"E	4½", 2½" & ¾"E	3½", 2½" & ¾"E	60.6	25
52171-EXTOWRD	2½"-deep 4-square red box with ext. ring and old work ears	Yes	-	4½", 2½" & ¾"E	4½", 2½" & ¾"E	3½", 2½" & ¾"E	60.6	25
52-C-1RD	Flat 4-square red cover	-	_	_	_	_	_	100
53171-1234RD	21/8"-deep 4-square red extension ring	-	_	2½", 1½" & ¾"E	2½", 1½" & ¾"E	-	30.3	25







TK121A-FA





Fire alarm fittings

TK123A-FA

Cat. no.	Description	Std. pkg. qty.
TC121A-FA	½" Red steel EMT set screw connector	50
TC122A-FA	3/4" Red steel EMT set screw connector	50
TC123A-FA	1" Red steel EMT set screw connector	25
TC721A-FA	½" Red insulated steel EMT set screw connector	50
TC722A-FA	3/4" Red insulated steel EMT set screw connector	50
TC723A-FA	1" Red insulated steel EMT set screw connector	25
TK121A-FA	1/2" Red steel EMT set screw coupling	50
TK122A-FA	3/4" Red steel EMT set screw coupling	50

1" Red steel EMT set screw coupling



# eFab typical assemblies

# How successful projects are put together

Here are some of our most requested preassembled units. Order as is or customize further using the eFab configurator.





## Box with pre-installed 101/2" pigtail, raised cover and vertical mounting bracket

- 4" square welded box, 1½" or 21/8" deep
- Pre-installed 10½" insulated grounding pigtail
- One- or two-device cover, raised 1/2", 5/8" or 3/4"
- 12" (SSF-SV12) or 18" (SSF-SV18) vertical mounting bracket
- · Save on labor costs by eliminating multiple installation steps



Cat. no.	Box type included	Box depth (in.)	Pigtail included (in.)	Box cover included	Raised (in.)	No. of devices	Bracket included	Std. pkg. qty.	UPC no
151-SV12-13	521511234EW	11/2	101/2	52-C-13	1/2	1	SSF-SV12	10	785991-02601
151-SV12-1458	521511234EW	11/2	101/2	52-C-14-5/8	5/8	1	SSF-SV12	10	785991-02602
151-SV12-14	521511234EW	11/2	10½	52-C-14	3/4	1	SSF-SV12	10	785991-02752
151-SV12-17	521511234EW	11/2	10½	52-C-17-25	1/2	2	SSF-SV12	10	785991-02754
151-SV12-1858	521511234EW	11/2	101/2	52-C-18-5/8-25	5/8	2	SSF-SV12	10	785991-02756
151-SV12-18	521511234EW	11/2	101/2	52-C-18	3/4	2	SSF-SV12	10	785991-02604
171-SV12-13	521711234E	21/8	10½	52-C-13	1/2	1	SSF-SV12	10	785991-02589
171-SV12-1458	521711234E	21/8	10½	52-C-14-5/8	5/8	1	SSF-SV12	10	785991-02591
171-SV12-14	521711234E	21/8	101/2	52-C-14	3/4	1	SSF-SV12	10	785991-02590
171-SV12-17	521711234E	21/8	10½	52-C-17-25	1/2	2	SSF-SV12	10	785991-02770
171-SV12-1858	521711234E	2 <del>1/</del> 8	10½	52-C-18-5/8-25	5/8	2	SSF-SV12	10	785991-02774
171-SV12-18	521711234E	21/8	10½	52-C-18	3/4	2	SSF-SV12	10	785991-02772
151-SV18-13	521511234EW	11/2	101/2	52-C-13	1/2	1	SSF-SV18	10	785991-02606
151-SV18-1458	521511234EW	11/2	10½	52-C-14-5/8	5/8	1	SSF-SV18	10	785991-02607
151-SV18-14	521511234EW	11/2	10½	52-C-14	3/4	1	SSF-SV18	10	785991-02758
151-SV18-17	521511234EW	11/2	101/2	52-C-17-25	1/2	2	SSF-SV18	10	785991-02760
151-SV18-1858	521511234EW	11/2	101/2	52-C-18-5/8-25	5/8	2	SSF-SV18	10	785991-02762
151-SV18-18	521511234EW	11/2	10½	52-C-18	3/4	2	SSF-SV18	10	785991-02609
171-SV18-13	521711234E	21/8	10½	52-C-13	1/2	1	SSF-SV18	10	785991-02593
171-SV18-1458	521711234E	21/8	10½	52-C-14-5/8	5/8	1	SSF-SV18	10	785991-02595
171-SV18-14	521711234E	21/8	101/2	52-C-14	3/4	1	SSF-SV18	10	785991-02594
171-SV18-17	521711234E	21/8	10½	52-C-17-25	1/2	2	SSF-SV18	10	785991-02776
171-SV18-1858	521711234E	21/8	10½	52-C-18-5/8-25	5/8	2	SSF-SV18	10	785991-02780
171-SV18-18	521711234E	21/8	101/2	52-C-18	3/4	2	SSF-SV18	10	785991-02778

EFAB TYPICAL ASSEMBLIES 1

# eFab typical assemblies

Box-to-stud mounting bracket with far-side and cable support





Box-to-stud mounting bracket with far-side and cable support

- Built-in cable support secures cable 6" above the box, satisfying NEC code requirements
- Flexible design accommodates both 4" and 411/16" boxes
- Key-hole box mounting slots maintain box position if mud ring needs to be removed
- Pre-installed 10½" insulated grounding pigtail
- One- or two-device cover, raised ½", 5%" or 34"
- Save on labor costs by eliminating multiple installation steps

SSF-SH2346-CS

Box-to-stud mounting bracket with far-side and cable support



Cat. no.	Box type included	Box depth (in.)	Pigtail included (in.)	Box cover included	Raised (in.)	No. of devices	Bracket included	Std. pkg. qty.	UPC no.
151-SH2346-13-CS	521511234EW	11/2	101/2	52-C-13	1/2	1	SSF-SH2346-CS	10	785991-07178
151-SH2346-1458-CS	521511234EW	11/2	101/2	52-C-14-5/8	5/8	1	SSF-SH2346-CS	10	785991-07179
151-SH2346-14-CS	521511234EW	11/2	10½	52-C-14	3/4	1	SSF-SH2346-CS	10	785991-07180
151-SH2346-17-CS	521511234EW	11/2	101/2	52-C-17-25	1/2	2	SSF-SH2346-CS	10	785991-07181
151-SH2346-1858-CS	521511234EW	11/2	101/2	52-C-18-5/8-25	5/8	2	SSF-SH2346-CS	10	785991-07182
151-SH2346-18-CS	521511234EW	11/2	101/2	52-C-18	3/4	2	SSF-SH2346-CS	10	785991-07183
171-SH2346-13-CS	521711234E	21/8	10½	52-C-13	1/2	1	SSF-SH2346-CS	10	785991-07184
171-SH2346-1458-CS	521711234E	21/8	101/2	52-C-14-5/8	5/8	1	SSF-SH2346-CS	10	785991-07186
171-SH2346-14-CS	521711234E	21/8	101/2	52-C-14	3/4	1	SSF-SH2346-CS	10	785991-07187
171-SH2346-17-CS	521711234E	21/8	101/2	52-C-17-25	1/2	2	SSF-SH2346-CS	10	785991-07188
171-SH2346-1858-CS	521711234E	21/8	101/2	52-C-18-5/8-25	5/8	2	SSF-SH2346-CS	10	785991-07189
171-SH2346-18-CS	521711234E	21/8	10½	52-C-18	3/4	2	SSF-SH2346-CS	10	785991-07191

# eFab typical assemblies

Box with pre-installed 10½" pigtail, raised cover and box-to-stud bracket





171-SH2346-1458

# Box with pre-installed 10½" pigtail, raised cover and box-to-stud bracket

- 4" square welded box, 11/2" or 21/8" deep
- Pre-installed 10½" insulated grounding pigtail
- One- or two-device cover, raised ½", 5%" or 34"
- SSF-SH2346 box-to-stud mounting bracket
- Save on labor costs by eliminating multiple installation steps

# Box with pre-installed 10 $^{4}\!\!/\!\!^{2}$ pigtail, raised cover and box-to-stud bracket



Cat. no.	Box type included	Box depth (in.)	Pigtail included (in.)	Box cover included	Raised (in.)	No. of devices	Bracket included	Std. pkg. qty.	UPC no.
151-SH2346-13*	521511234EW	11/2	101/2	52-C-13	1/2	1	SSF-SH2346	10	785991-02611
151-SH2346-1458 *	521511234EW	11/2	10½	52-C-14-5/8	5/8	1	SSF-SH2346	10	785991-02612
151-SH2346-14 *	521511234EW	11/2	10½	52-C-14	3/4	1	SSF-SH2346	10	785991-02746
151-SH2346-17 *	521511234EW	11/2	101/2	52-C-17-25	1/2	2	SSF-SH2346	10	785991-02748
151-SH2346-1858 *	521511234EW	11/2	10½	52-C-18-5/8-25	5/8	2	SSF-SH2346	10	785991-02810
151-SH2346-18 *	521511234EW	11/2	10½	52-C-18	3/4	2	SSF-SH2346	10	785991-02614
171-SH2346-13	521711234E	21/8	10½	52-C-13	1/2	1	SSF-SH2346	10	85991-02597
171-SH2346-1458	521711234E	21/8	10½	52-C-14-5/8	5/8	1	SSF-SH2346	10	785991-02599
171-SH2346-14	521711234E	21/8	10½	52-C-14	3/4	1	SSF-SH2346	10	785991-02598
171-SH2346-17	521711234E	21/8	10½	52-C-17-25	1/2	2	SSF-SH2346	10	785991-02764
171-SH2346-1858	521711234E	21/8	10½	52-C-18-5/8-25	5/8	2	SSF-SH2346	10	785991-02812
171-SH2346-18	521711234E	21/8	10½	52-C-18	3/4	2	SSF-SH2346	10	785991-02766

<sup>\*</sup> 3/4" KO not usable in shallow box.

EFAB TYPICAL ASSEMBLIES 1

# eFab typical assemblies

Box with pre-installed 10½" pigtail and box support cover



52171-CM14-5/8



52171-CM14-5/8 mounted to stud

# Box with pre-installed 10½" pigtail and box support cover

- 4" square welded box, 1½" or 21/8" deep
- Pre-installed 10½" insulated grounding pigtail
- Box support cover combines box-to-stud mounting bracket with device cover
- One- or two-device box support cover, raised ½", 5%" or 3/4"
- Save on labor costs by eliminating multiple installation steps


# Box with pre-installed 10 $\mbox{\ensuremath{\%^{\text{H}}}}$ pigtail and box support cover



Cat. no.	Box type included	Box depth (in.)	Pigtail included (in.)	Box cover included	Raised (in.)	No. of devices	Std. pkg. qty.	UPC no.
52151-CM13	521511234EW	11/2	101/2	52CM13	1/2	1	25	785991-02712
52151-CM14-5/8	521511234EW	11/2	101/2	52CM14-5/8	5/8	1	25	785991-02714
52151-CM14	521511234EW	11/2	10½	52CM14	3/4	1	25	785991-02716
52151-CMD17	521511234EW	1½	10½	52CMD17	1/2	2	25	785991-02718
52151-CMD18-5/8	521511234EW	11/2	101/2	52CMD18-5/8	5/8	2	25	785991-02720
52151-CMD18	521511234EW	11/2	101/2	52CMD18	3/4	2	25	785991-02722
52171-CM13	521711234E	21/8	10½	52CM13	1/2	1	25	785991-02700
52171-CM14-5/8	521711234E	2 <del>1/</del> 8	10½	52CM14-5/8	5/8	1	25	785991-02702
52171-CM14	521711234E	21/8	10½	52CM14	3/4	1	25	785991-02704
52171-CMD17	521711234E	21/8	101/2	52CMD17	1/2	2	25	785991-02706
52171-CMD18-5/8	521711234E	21/8	10½	52CMD18-5/8	5/8	2	25	785991-02708
52171-CMD18	521711234E	2½	10½	52CMD18	3/4	2	25	785991-02710

# eFab typical assemblies

MS series pre-assemblies



171-MSX-14

## MS series pre-assemblies

- 4" square and 411/16" square boxes
- 1½" deep or 2½" deep
- Pre-installed 10½" insulated grounding pigtail
- Available with conduit KOs or clamps for flexible/ armored/MC cable
- Save on labor costs by eliminating multiple installation steps

### MS series pre-assemblies



Cat. No.	Box type included	Box depth (in.)	Pigtail included (in.)	Box cover included	Raised (in.)	No. of devices	Std. pkg. qty.
151-MS-13	52151-MS-1/2 3/4	11/2	101/2	52-C-13	1/2	1	25
151-MS-14	52151-MS-1/2 3/4	1½	10½	52-C-14	3/4	1	25
151-MS-1458	52151-MS-1/2 3/4	11/2	10½	52-C-14-5/8	5/8	1	25
171MS13	52171-MS-1/2 3/4	21/8	10½	52-C-13	1/2	1	25
171-MS-14	52171-MS-1/2 3/4	21/8	101/2	52-C-14	3/4	1	25
171-MS-1458	52171-MS-1/2 3/4	21/8	10½	52-C-14-5/8	5/8	1	25
171MS18	52171-MS-1/2 3/4	21/8	10½	52-C-18	3/4	2	25
171-MS-18 5/8	52171-MS-1/2 3/4	21/8	10½	52-C-18-5/8-25	5/8	2	25
171MSX13	52171-MSX	21/8	10½	52-C-13	1/2	1	25
171-MSX-14	52171-MSX	21/8	101/2	52-C-14	3/4	1	25
171-MSX-1458	52171-MSX	21/8	10½	52-C-14-5/8	5/8	1	25
171MSX18	52171-MSX	21/8	10½	52-C-18	3/4	2	25
171-MSX-18 5/8	52171-MSX	21/8	10½	52-C-18-5/8-25	5/8	2	25
72171MS14	72171-MS-1/2 3/4	2½	10½	72-C-14	3/4	1	25
72171-MS-1458	72171-MS-1/2 3/4	2½	10½	72-C-14-5/8	5/8	1	25
72171MS18	72171-MS-1/2 3/4	21/8	10½	72-C-18	3/4	2	25
72171-MS-18 5/8	72171-MS-1/2 3/4	21/8	10½	72-C-18-5/8	5/8	2	25
72171MSX14	72171-MS-1/2 3/4	2½	10½	72-C-14	3/4	1	25
72171-MSX-1458	72171-MSX	21/8	10½	72-C-14-5/8	5/8	1	25
72171MSX18	72171-MS-1/2 3/4	21/8	10½	72-C-18	3/4	2	25
72171-MSX-1858	72171-MS-1/2 3/4	21/8	10½	72-C-18-5/8	5/8	2	25

EFAB TYPICAL ASSEMBLIES

# eFab typical assemblies

Box with pre-installed 10½" pigtail



521711234EP

## Box with pre-installed 10½" pigtail

- Popular 4" square boxes and switch boxes
- Pre-installed 10½" insulated grounding pigtail
- Save on labor costs by eliminating multiple installation steps

## Box with pre-installed 10 $\frac{1}{2}$ " pigtail



	Box type		Pre-installed	Std.	
Cat. No.	included	Knockouts	pigtail (in.)	pkg. qty.	UPC no
521511234EWP	52151234EW	Eccentric	10½	50	785991-02588
	4"-sq. x 1½"D				
	welded box				
521511234P	521511234	½" & ¾"	10½	50	785991-02586
	4"-sq. x 1½"D				
	drawn box				
521711234EP	521711234E	½" & ¾" Eccentric	10½	50	785991-02587
	4"-sq. x 21/8"D				
	welded box				
52151XP	52151X	½" & ¾" Eccentric	10½	50	785991-02724
	4"-sq. x 1½"D				
	welded box				
52151CVNP	52151CVN	½" & ¾" Eccentric	101/2	25	785991-02728
	4"-sq. x 1½"D				
	welded box				
LXWOWP	LXWOW-25	¹⁄₂"	10½	25	785991-02959
	3"H x 2"W x 21/2"D				
	gangable switch box				
LXVP	LXV-25	1/2"	10½	25	785991-02692
	3"H x 2"W x 21/2"D				
	gangable switch box				
CXWOWP	CXWOW	½" & ¾"	10½	25	785991-02694
	3"H x 2"W x 3½"D				
	gangable switch box				
CXWVP	CXWV	½" & ¾"	10½	25	785991-02696
	3"H x 2"W x 3½"D				
	gangable switch box				
CXP	CX	½" & ¾"	10½	25	785991-02698
	3"H x 2"W x 3½"D				
	gangable switch box				



#### ABB Inc.

Electrification Products 860 Ridge Lake Blvd. Memphis, TN 38120

Customer Service: 800-816-7809 Technical Support: 888-862-3289

abb.com/lowvoltage